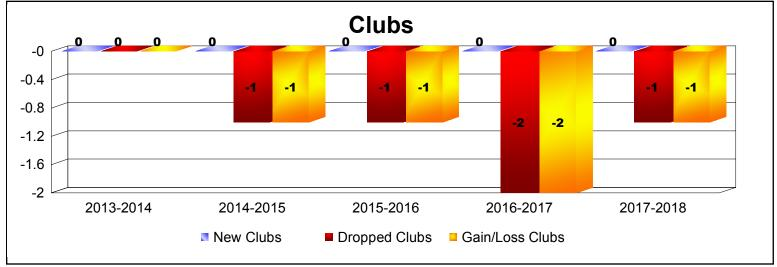
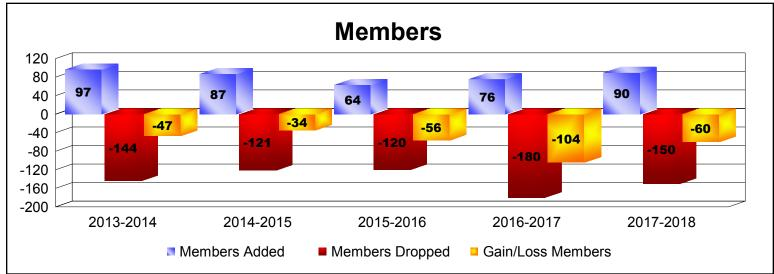
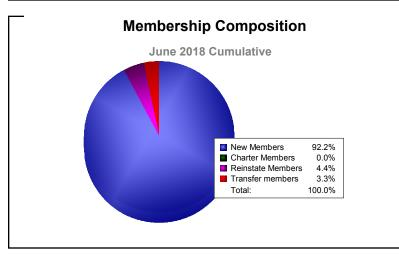
District 11 E2

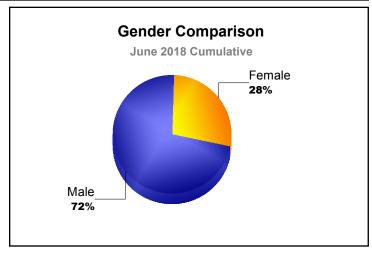
As of June 2018 Cumulative

Year	New Clubs	Dropped Clubs	Gain/ Loss Clubs	New Members	Charter Members	Reinstate Members	Transfer Members	Total Member Added	Total Members Dropped	Gain/ Loss Members
2013-2014	0	0	0	87	0	7	3	97	-144	-47
2014-2015	0	-1	-1	67	0	14	6	87	-121	-34
2015-2016	0	-1	-1	59	0	5	0	64	-120	-56
2016-2017	0	-2	-2	66	0	3	7	76	-180	-104
2017-2018	0	-1	-1	83	0	4	3	90	-150	-60
Average	0	-1	-1	72	0	7	4	83	-143	-60









MBR0065 Page 1 of 1 8/27/2018 9:21:04AM